PAD ROL[®] 200 涨기[™]

FOR QFN, DFN, AND OTHER PAD-STYLE APPLICATIONS

The Automotive Test Solution That Drives Toward Higher Test Yields

As a designer of high performance devices for the automotive industry, you know that your applications are growing in both numbers and complexity. Since this trend is expected to continue for the next several years, it is more important than ever to require extreme versatility and superior reliability from your test solutions. Whether you are testing Audio & Infotainment, Vehicle Networking, Powertrain, or other automotive device applications, look for the solution that drives your results toward higher test yields and delivers superior production throughput.



Johnstech's *Pad ROL*[®] 200 XT^{M} Automotive Contactor is just the product you're looking for! This Xtreme Temperature (XT^{M}) capable product is designed to maximize your test results, regardless of your tri-temp testing objectives! Even if you are not testing outside the temperature limits of standard Contactors and sockets, the robust design of the XT^{M} Contactor provides additional design margin and certainly satisfies even your roadmap requirements. The *Pad ROL*[®] 200 XT^{**} Automotive Contactor improves test yields and increases test reliability through several features, including:

Electrical Reliability Improves Yields

- Patented, One-Piece ROL® Contacts
- Delivers Lowest Contact Resistance (CRES)
- High Current Carrying Capability
- Low Inductance
- Extremely Stable Contact Restistance (CRES)
- High Frequency Capability
- Wiping Contact Clears Debris

Mechanically Robust

- Long Life ROL[®] Contacts
- Temperature Test Stability
- Patented Wiping Lengthens MTBA



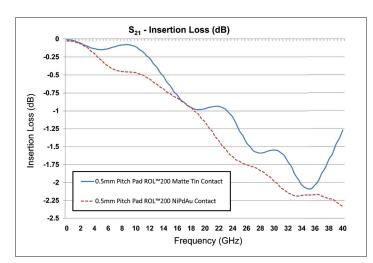
ohnstech

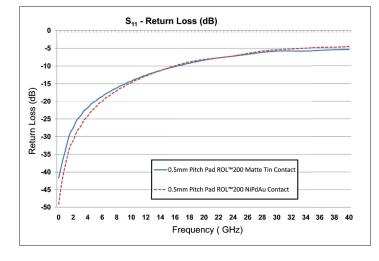
Pad ROL[®] 200 **X** *T*[™]

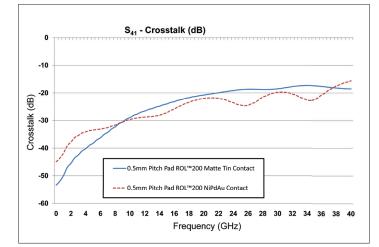
Electrical Specifications	Matte Tin Configuration	NiPdAu Configuration
Inductance:	Self: 0.45 nH Mutual: 0.21 nH	Self: 0.55 nH Mutual: 0.24 nH
Capacitance:	Ground: 0.27 pF Mutual: 0.12 pF	Ground: 0.23 pF Mutual: 0.12 pF
S ₂₁ Insertion Loss (GSG):	-1dB @ 23.1 GHz	-1dB @ 18.5 GHz
S ₁₁ Return Loss (GSG):	-20dB @ 5.0 GHz	-20dB @ 5.8 GHz
S ₄₁ Crosstalk (GSSG):	-20dB @ 21.86 GHz	-20dB @ 29.5 GHz
Average CRES:	30 mΩ	20 mΩ
Current Carrying Capacity*: (Duty Cycle 100%, 50%, 1%):	3.8A, 6.4A, 9.8A	3.0A, 5.1A, 9.3A
Current Leakage:	<1pA @ 10V	
Nearest Decoupling Area:	1.58 mm	

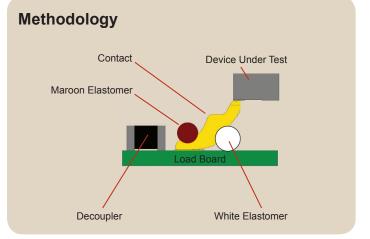
Mechanical Specifications		Matte Tin Configuration	NiPdAu Configuration
Compressed Height: Electrical Length:		1.40 mm 2.00 mm	1.40 mm 2.07 mm
Contactor Life (# of insertions):		Elastomers = 330,000 Contacts = 500,000+ Housing = 2,200,000	
Contact Compliance:		0.20 mm	
Contact Force (per contact):	@ -65°C @ 25°C @ +175°C	40 grams 40 grams 60 grams	25 grams 25 grams 40 grams
Contact Tip Coplanarity:		0.05 mm	
Temperature:		-65°C to +175°C	
Housing Material:		High Performance Torlon®	
Contacts:		Gold-Plated	Low-Force XL-2
Contact Material:		BeCuNiAu	Gold-plated Alloy

Results for 0.5mm pitch configurations. Specifications provided here are based on internal testing at Johnstech, customer production sites, and third party electrical testing. Actual individual results may vary based on a wide range of variables including: handler/contactor/load board interface, handler plunge depth and velocity, device presentation, alignment plate condition, package plating characteristics, test floor conditions, maintenance activities, mounting/fastening techniques, non-coplanarity from site to site, non-coplanar docking, and temperature extremes.









Johns<u>tech</u>°

Johnstech International Corporation • 1210 New Brighton Boulevard • Minneapolis, MN 55413-1641 USA Tel 612.378.2020 • Fax 612.378.2030 • www.johnstech.com • E-mail info@johnstech.com

© Copyright 2017-2018 Johnstech International Corporation. Specifications subject to change without notice. No part of this document may be reproduced in any form or by any means, electronic or mechanical, including photocopying, recording, or by any information storage or retrieval system, without expressed written permission from Johnstech. All Johnstech technologies and products are protected by United States and International patents, both granted and pending. All Johnstech trademarks and service marks are sole property of Johnstech International and cannot be copied, repurposed, and/or used in any format without written permission. For Johnstech information call 612-378-2020. Lit #1535-0617